



SELF-QUARANTINE SERVICE FOR INTERNATIONAL STUDENTS

GLOBAL E&S x SEOUL METROPOLITAN GOVERNMENT

WELCOME TO KOREA!

Global Education & Services is ready to help you

We provide self-quarantine accommodation services for your safe and pleasant stays in Korea.

Safe Facility Designated by the Government

We are proud to tell you that our facilities are not only first proven by the government but also working very close with them.

Nice and safe with affordable price

Accommodations, Meals, COVID-19 Test, Airport Pickup, Sim Card Everything is Included

More than 2,500 international students have already used our quarantine facility

With multinational staffs we are ready to greet international students at any time



PROCEDURES

REMINDER: Reservation for Summer / Language school students starts on May 1st. 2021

Before Arrival

Reservation

Make the reservation on our website

(https://stay4korea.com)

- Fill in reservation information and get Invoice mail
- Make the payment within 7 days
- Upload required documents and receive confirm mail

Arrival

Pick-up & Check-in

- Arrive at Incheon Airport
- Install Self-Ouarantine Safety Protection App and fill up the information form
- Find our staff at waiting area and check your information
- Take the assigned vehicle to leave the airport
- Take the 1st Covid -19 Test before check-in

Self-Quarantine / Last day

Quarantine Period

- Self-Quarantine period includes 14 nights.
- Provide meal base on your menu choice during the reservation
- 2nd Covid-19 Test is taken 1-2 days before quarantine period ends. Transportation is arranged by our staff
- Final receipt will be given on check-out day
- Free to leave the hotel on Check-out date after 12pm

PRICF



- * Sim Card registration is mandatory
- * For special meal (e.g. Halal, Vegetarian) there is additional charge of 1,000 KRW per meal
- * No refund for the meal cancellation
- * All the transportation is arranged however students are asked to pay the fees at the hotel





RESERVATION

RESERVATION PROCESS

- 1. Access <u>https://stay4korea.com</u>
- 2. Click "RESERVATION" button to start the reservation and follow the full process to complete
- 3. Invoice mail is sent to registered email when reservation information is filled
- 4. Payment should be transferred to the account written in the INVOICE within 7 days after invoice mail is sent.
- 5. Confirmation email is sent when payment is confirmed and required documents are uploaded. (Click "My Reservation" to make changes regards reservation information)

REQUIRED DOCUMENTS

1	2 CREAN AIR			3 ⁷ Trans	sferWise
प्रिः छ ग्रहः २१९९९म <i>(m all consistent andres andres andres aller service andreson aller service and service and</i>	e-Ticket Itinerary & Re Passenger Name Booking Reference Ticket Number	eceipt		Transfer Confirmation Funded Jan 25, 2021 Pad on Jan 25, 2021 Transfer #20040016 Membership PA833002 Transfer operview	Your Details
I BE BER REPUBLIC OF KOREA	Itinerary Itinerary Flinbt KF 074 Operated by KF (KORFAN ATR)		Fee 9.87 EUR		
	Departure Toronto (YYZ/Pearson) Arrival Seoul (ICN/Incheon)	22AUG16(MON)12:20 Loca 23AUG16(TUE) 15:10Local	Time Terminal No. : -	Amount converted 1,148.39 EUR Converted and sent to Global Education Services co. Los.	Exchange rate 1 EUR = 1345.36 KRW Excess refund 0.74 EUR
방법 Ware Part State State 2012 Date of construction 2012 Date of construction 12 JUN 2023 명령 Understate 21 유나	Flight Duration 13H 50M Booking Class M (Economy) Status OK (Confirmed)	SKYPASS Miles Not Valid Before Not Valid After	6,602 - 22AUG17	1,545,000 KRW Sent to	
PMKORKIM< <yuna<<<<<<<<<<<<<<<<<<<<<<<<<<<<<<<<<<< td=""><td>Fare Basis MHOWCA Aircraft Type Boeing 777-300ER</td><td>Baggage</td><td>2 Pieces</td><td>Name Global Education Services co. Ltd. Account details</td><td>Reference</td></yuna<<<<<<<<<<<<<<<<<<<<<<<<<<<<<<<<<<<>	Fare Basis MHOWCA Aircraft Type Boeing 777-300ER	Baggage	2 Pieces	Name Global Education Services co. Ltd. Account details	Reference
(copy of passport)	(Flig	ht ltinerary)		(Payme	nt Receipt)

Please prepare the following documents to receive the confirm mail

- 1. Copy of passport
- 2. Flight Itinerary
- 3. Payment Receipt written in English



际教育服务

ARRIVAL PROCESS



- 1. Before landing, fill up Health Questionnaire, Traveler Declaration Form on airplane
- 2. At airport quarantine booth, access to airport WIFI and **install Self-Quarantine Safety Protection App** by scanning the QR code.
- 3. Fill up the survey with ***Korean contact information & university information**. (Following information will be given to the student by GLOBALENS after reservation) This process is for Airport staff to check your identification with us
- 4. Fill out the Self-Quarantine Application Form and get a consultation from airport health inspector
- 5. Go though the immigration and find luggage from assigned belt.
- 6. After the entry, please **find our staff at "Seoul International Students Information Desk"** located at the meeting point in Arrival Hall of each Terminal
 - * Please read the Pick-up Guide sent with the confirmation mail for detail information

al msh189 ation & Services	보건소 안내 Healthcare Center Guidance 保健所 指南		
보건소 Health Center Name 保健所	(수기작성)		
호텔명 Hotel Name 酒店	루미아호텔 Lumia Hotel		
호텔 주소 Hotel Address 酒店地址	서울 종로구 난계로29길 Nangye-ro 29-gil, Jongno-gu, Seoul, Republic of Korea		
건강관리 책임자 전화번호 Healthcare Manager Phone Number 健康管理负责人电话号码	010-7267-616		

보건소에서 역학조사서를 작성할 때, 위 정보를 역학조사서에 기입해 주시기 바랍니다. 저희가 안내한 격리 주소와 연락처를 역학조사서에 정확히 기입해 주서야 정확한 검사 결과 파악이 가능 합니다.

At Health Center, please fill up the Epidemiological investigation Form with information above. Address and contact number that we provide should be written in the form for the accuracy Covid-19 test result.

在保健所填写通行病调查书时,请将上列请报调入通行病学调查书里。您需要将我们为您提供的隔离 地址和聊系方式信息准确的填写在流行病学调查书里。才能收到正确的检查结果。



- 1. From airport, student visit local healthcare center for COVID-19 Diagnostic Test with transportation we arrange. Individuals must take COVID-19 Diagnostic test within 3 days from arrival date. (Require Passport)
- At Healthcare Center, register with your personal information and * our accommodation address/ contact number. (Following information for the health center will be given to the student by GLOBALENS before visiting the health center)
- 3. Get a consultation from medical staffs. Samples are taken from individual's nose and mouth with cotton swabs.
- 4. After the test, take the vehicle we provide to the hotel.
- Take 2nd COVID-19 Test 1~2 days before the end date of Self-Quarantine period
- * Student will receive the 1st COVID-19 test on arrival date if student leave the airport before 16:00 pm (Mon Fri)
 * Students who arrive often 16:00 pm, will take the 1st COVID 10 test part day.





COVID-19 TEST PROCESS

SELF-QUARANTINE SERVICE

ACCOMMODATION



- Stay in our decent hotels in downtown
 Seoul.
- ✓ A single room with a toilet will be assigned for each person.
- ✓ Staffs are available 24 hours for your service and can help you with Korean, English, and Chinese.
- Basic necessities are provided
 (Toilet paper, Shampoo, Body soap, Laundry soap, Towel)
- Quarantine necessities are provided
 (Thermometer, Trash bag, Bottled water)



MEAL SERVICE

Accommodation #2



- ✓ Meal is provided as follows: Breakfast 8:00~9:00 | Lunch 12:00~13:00 | Dinner 17:00~18:00
- ✓ There are three meal types (Normal, Vegetarian, Halal) . You will decide the meal type during the reservation for the whole quarantine period.
- ✓ Meal orders can not be changed once they are submitted due to our ordering system.
- ✓ We will provide fresh and healthy food for everyday meal.
- ✓ No refund for meal cancellation



AIRPORT PICK-UP GUIDE

SEOUL METROPOLITAN GLOBAL ERATES



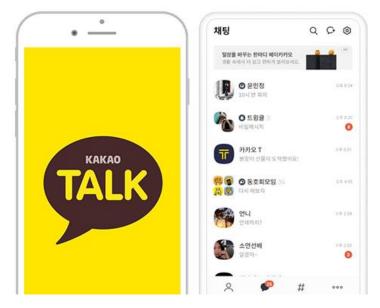
INSTALL "KAKAO TALK" APPLICATION

Please install Korean chatting application **"Kakao Talk"** on your phone and create an account





https://accounts.kakao.com/weblogin/create_account?co ntinue=https://accounts.kakao.com&lang=en



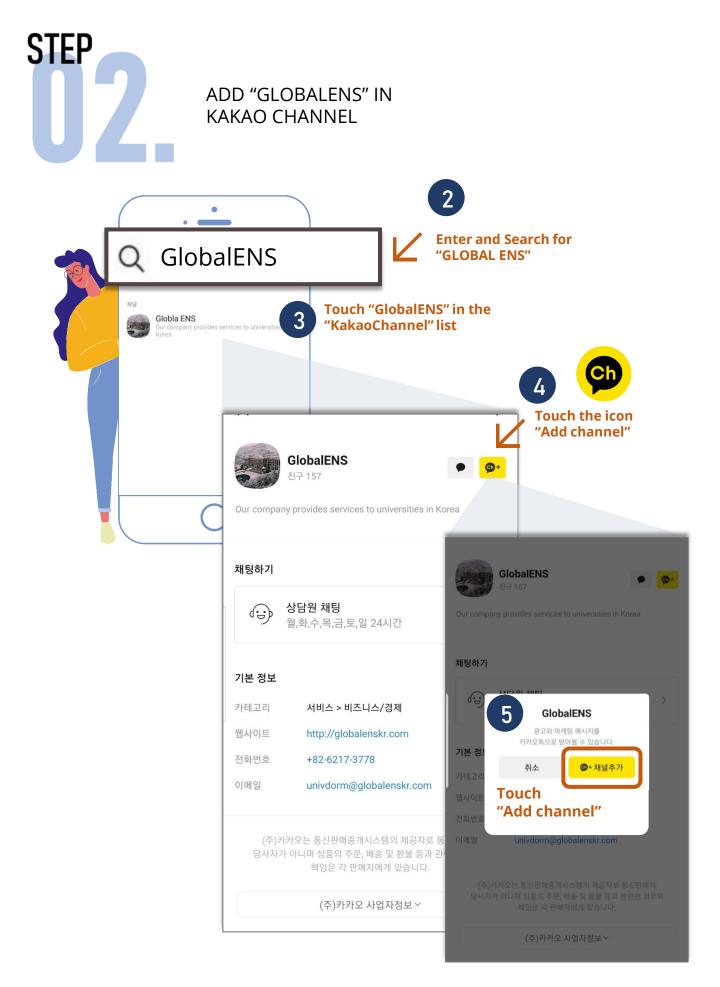


ADD "GLOBALENS" IN KAKAO CHANNEL

Search "GLOBALENS" in "KakaoChannel" and add channel



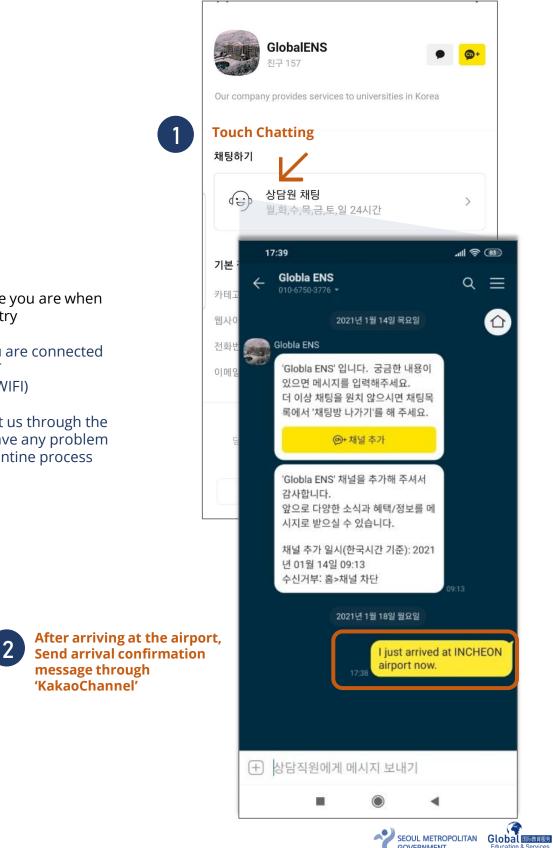




SEOUL METROPOLITAN Global Electrones GOVERNMENT Education & Services



INFORM US YOUR LOCATION **ON ARRIVAL**



GOVERNMENT

Let us know where you are when entering the country

- * Be sure that you are connected to the INTERNET (AIRPORT FREE WIFI)
- * You may contact us through the channel if you have any problem during the quarantine process and immigration



FIND "SEOUL INTERNATIONAL STUDENTS INFORMATION" DESK

TERMINAL 1 WAITING AREA LOCATION



After arriving at the waiting area of Terminal 1 Gate 13, **Visit Seoul International Students Information Desk** and contact our staff.


* Please check your Kakao chat from us constantly until you take our pick-up taxi





FIND "SEOUL INTERNATIONAL STUDENTS INFORMATION" DESK

TERMINAL 2 WAITING AREA LOCATION



Check your arrival hall Visit Seoul International Students Information Desk near you and contact our staff.

* Please check your Kakao chat from us constantly until you take our pick-up taxi



STEP

MEET OUR STAFF AND ARRIVE AT SELF-QUARANTINE HOTEL

After meeting our staff at the airport. You will be given information about the self-quarantine hotel and contact number to fill the form at the public health center.

Take the assigned taxi to the public health center to receive COVID-19 test

After the test, take the same taxi to arrive at your selfquarantine hotel.

- * You will receive your 1st COVID test on arrival date if you leave the airport before 16:00 pm (Mon - Fri)
- * If you arrive after 16:00 pm, you will take the 1st COVID test next day







NOTICE: We arrange all the transportation with the reservation, however payment are made on-site by student. The price may range between (40,000~100,000 KRW)

*INVOICE amount does not include transportation fee



GOVERNMENT







Meet our staff and take assigned taxi

